

# PLUS+1<sup>™</sup> MC050-010 and MC050-012 Controllers

## **Mobile Machine Management**

MC050-010 and MC050-012 controllers are elements of the flexible, powerful, expandable, and affordable PLUS+1 family of mobile machine management products. These devices are general-purpose controllers that are equally suited for use as members of a distributed machine control system, with intelligence in every node, or as stand-alone controllers.

## **Product Highlights**

The MC050-010 employs a Digital Signal Processor (DSP), providing the controller with extremely fast single cycle processing speed and 256K internal flash. The MC050-012 has an application key that enables the use of Sauer-Danfoss developed GUIDE machine control solutions. The same GUIDE HWD file is used with both controllers.

# **Application Development**

Users develop MC050-010 and MC050-012 applications with PLUS+1 GUIDE. This Microsoft® Windows® based development environment features a userfriendly, field proven, icon-based graphical programming tool, application downloader, and service/diagnostic tool.

Local Address:



MC050-010 and MC050-012 Controller

#### **Features**

- User-programmable with PLUS+1 GUIDE (Graphical User Integrated Development Environment)
- 50 pins: (1) Deutsch® DRC connector
- 32 bit fixed-point DSP running at 150 MHz
- 12 bit analog-to-digital converter

10,000 ohm rheostat

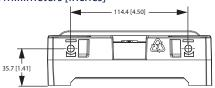
- 22 inputs
  - (6) universal (DIN/AIN/FreqIN) that are user-defined as either:
     Analog: with configurable ranges 0 to 5.25 Vdc (with over range protection) or 0 to 36 Vdc;
    - *Digital*: pull up (5 Vdc), pull down (0 Vdc) or pull to center (2.5 Vdc);
    - Frequency (timing): 1 Hz to 10 kHz
  - (6) digital (DIN) configurable as pull up (5 Vdc), pull down (0 Vdc) or pull to center (2.5 Vdc)
  - (4) digital/analog (DIN/AIN) that are user-defined as either: Digital: pull up (5 Vdc), pull down (0 Vdc) or pull to center (2.5 Vdc);
  - Analog: 0 to 5.25 Vdc or 0 to 36 Vdc

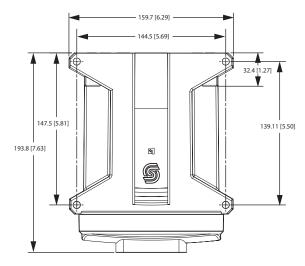
     (4) analog (AIN/Temp/Rheo) 0 to 5.25 Vdc or 0 to
  - (2) fixed range analog (AIN/CAN shield) 0 to 5.25 Vdc or CAN shield pin
- 16 outputs
  - (10) universal (PWMOUT/DOUT/PVGOUT) that are user-defined as either:
    - *Digital*: (3 A), source or sink available on 6 of 10 pins *PWM*: (30 to 4000 Hz), configurable as open or closed loop with current control;
    - Analog voltage: open loop PWM at 4000 Hz
  - Any PWMOUT/DOUT/PVGOUT can be used to provide reference power to one PVG valve
  - (3) digital (DOUT) (3 A), configurable as source only
  - (3) digital/PVG power supply (DOUT/PVG Pwr) (3 A), userconfigurable; one DOUT/PVG Pwr will power up to three PVGs
- 9 to 36 Vdc power supply, monitored internally
- 2 CAN 2.0 B ports, the fixed range analog input can be configured as the shield pin
- Power supply for external sensors rated at 5 Vdc to 450 mA, monitored and regulated internally
- 2 LEDs under user control
- 3 mounting alternatives: stack, end, or side
- MC050-012 contains application key required to run Sauer-Danfoss developed machine control application software
- CE compliant

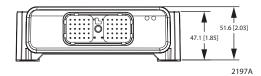


# **Dimensions and Pin Assignments**

MC050-010 and MCO50-012 Mounting Dimensions in Millimeters [Inches]







## • Caution

PCB damage may occur. All device power supply + pins must be connected to battery +.

#### • • • • •

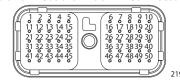
This device is not field serviceable. Opening the device housing will void the warranty.

# **Specifications**

# **Product Parameters**

Supply voltage	9 to 36 Vdc		
Operating temperature (ambient)	-40°C to 70°C [-40°F to 158°F]		
Storage temperature	-40°C to 85°C [-40°F to 185°F]		
Programming temperature	0°C to 70°C [32°F to 158°F]		
IP rating	IP 67 (with mating connector attached)		
EMI/RFI rating	100 V/M		
Weight	0.53 kg [1.16 lb]		
Vibration	IEC 60068-2-64		
Shock	IEC 60068-2-27 test Ea		
Maximum current, sourcing	40 A (with all power supply and pins connected)		
Maximum current, sinking	8 A		

## MC050-010 and MC050-012 50 Pin Connector



Pin	Controller function	Pin	Controller function	
C1-P1	Power ground -	C1-P26	DIN/AIN/FreqIN	
C1-P2	Power supply +	C1-P27	AIN/Temp/Rheo	
C1-P3	CAN0 +	C1-P28	AIN/Temp/Rheo	
C1-P4	CAN0 -	C1-P29	AIN/Temp/Rheo	
C1-P5	AIN/CAN0 shield	C1-P30	AIN/Temp/Rheo	
C1-P6	DIN	C1-P31	DOUT	
C1-P7	DIN	C1-P32	DOUT	
C1-P8	5 Vdc sensor power +	C1-P33	DOUT	
C1-P9	Sensor power ground -	C1-P34	DOUT/PVG Pwr	
C1-P10	DIN	C1-P35	DOUT/PVG Pwr	
C1-P11	DIN	C1-P36	DOUT/PVG Pwr	
C1-P12	DIN	C1-P37	PWMOUT/DOUT/PVGOUT	
C1-P13	DIN	C1-P38	PWMOUT/DOUT/PVGOUT	
C1-P14	DIN/AIN	C1-P39	PWMOUT/DOUT/PVGOUT	
C1-P15	DIN/AIN	C1-P40	PWMOUT/DOUT/PVGOUT	
C1-P16	DIN/AIN	C1-P41	PWMOUT/DOUT/PVGOUT	
C1-P17	DIN/AIN	C1-P42	PWMOUT/DOUT/PVGOUT	
C1-P18	DIN/AIN/FreqIN	C1-P43	PWMOUT/DOUT/PVGOUT	
C1-P19	DIN/AIN/FreqIN	C1-P44	PWMOUT/DOUT/PVGOUT	
C1-P20	CAN1 +	C1-P45	PWMOUT/DOUT/PVGOUT	
C1-P21	CAN1 -	C1-P46	PWMOUT/DOUT/PVGOUT	
C1-P22	AIN/CAN1 shield	C1-P47	Power supply +	
C1-P23	DIN/AIN/FreqIN	C1-P48	Power supply +	
C1-P24	DIN/AIN/FreqIN	C1-P49	Power supply +	
C1-P25	DIN/AIN/FreqIN	C1-P50	Power supply +	

Use care when wiring mating connector.

Above pinouts are for device pins.

# **Product Part Number**

MC050-010	10100900
MC050-012	11013734

## **Related Products Part Numbers**

CG150 CAN/USB Gateway	10104136		
Deutsch® mating connector bag assembly	10102024 (16 to 20 AWG)	10100946 (20 to 24 AWG)	
PLUS+1 GUIDE single user license	10101000		

Comprehensive technical information:

PLUS+1 Controller Family Technical Information, **520L0719**MC050-010 Application Program Interface (API) 10101468.doc
Sauer-Danfoss product literature on line at:
www.sauer-danfoss.com